

CHIMAERA AUSTRALIAN MINING INDEX

BLOOMBERG: DIGGA < INDEX> **REUTERS: .DIGGA IRESS:** DIGGA.IF June 2015

I. About the Index

The Chimaera Australian Mining Index measures the performance of the Australian based mining sector within the ASX listed equity universe. The index includes approximately 70 of the largest publicly-traded bulk commodities and base metals businesses, under A\$20bn market cap, that meet specific liquidity requirements.

As the Index is designed to provide a comprehensive and objective indicator of the Australian metals and mining sector, it is reconstituted regularly to ensure the very large stocks by capitalisation, including the global diversified miners, do not distort the performance and characteristics of this sector.

From an investment perspective, the Index provides a liquid exposure to Australian high-growth bulk commodities companies, the main beneficiaries of the expected continuing growth in demand for resources, from the global growth engines of Asia

2. Index Methodology

The Index uses a modified market cap. weighting scheme. Constituent weights are driven by size and no single stock has a weight of more than 5%. The Index had a base value of 1000 as at the commencement date on 20 December 2004.

Using the ASX universe combined with detailed company specific classification techniques, the index captures stocks by business description in addition to their Global Industry Classification Standard (GICS®). As such, the Index tracks a liquid exposure to an investment theme that cuts across traditional industry definitions and geographical boundaries.

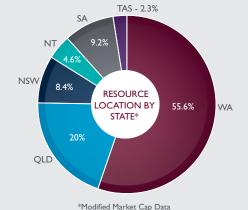
The Investment Universe is the ASX Materials and Energy Global Industry Classification Standard (GICS®) sectors. Filters are run against this list, the first of which eliminates companies which are above A\$20bn in market capitalisation. Further filtering removes those companies, primarily the global diversified miners, who choose to list in Australia, but have business focus or primary assets located in foreign markets, as well as gold and oil related companies whose primary resource prices are affected by highly volatile cross market investment themes.

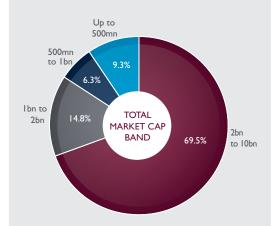
The result is a unique group of producers, emerging producers and explorers of Australian base metals and bulk commodities.

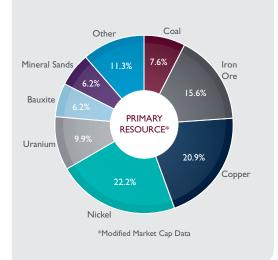
3. Index Characteristics

	Modified Market Cap (\$b)	Total Market Cap (\$b)
Number of Constituents	49	49
Constituent Market Cap	7.5	36.9
Average Constituent Size	0.15	0.75
Largest Constituent Size	0.37	10.97
Smallest Constituent Size	0.00	0.00
Median Constituent Size	0.08	0.08
% Index Weight Largest Constituent	5.00%	29.68%
Top 5 Holdings (% Market Share)	24.98%	73.42%

4. Index Composition







Chimaera Index Advisors

Melbourne

Telephone: +61 3 8614 8400 Facsimile: +61 3 8614 8410 Hong Kong

Telephone: +852 2166 9500 Facsimile: +852 2166 9510 Singapore

Telephone: +65 6594 3800 Facsimile: +65 6594 3810





CHIMAERA AUSTRALIAN MINING INDEX



BLOOMBERG: DIGGA < INDEX> REUTERS: .DIGGA IRESS: DIGGA.IF

June 2015

5. Performance



As at 30 June 2015	I Month %	3 Month %	YTD %	l Year %	3 Years %	Since Inception % 20/12/2004	Since Inception % Annualised
Chimaera Australian Mining Index	-12.69%	-8.92%	-34.46%	-31.77%	-54.69%	11.87%	1.07%
Chimaera Australian Mining Index (TR)	-12.69%	-8.92%	-32.78%	-30.41%	-52.53%	32.39%	2.70%
S&P / ASX 200 (Accum) Index	-5.30%	-6.55%	8.89%	5.68%	52.34%	117.11%	7.64%
ASX Small Cap Resources (Accum)	-11.25%	-0.31%	-24.15%	-24.01%	-55.27%	-10.68%	-1.07%

6. Top 5 Constituents - June 2015

Constituent	Symbol	Main Resource
Fortescue Metals Group Ltd	FMG	Iron Ore
Alumina Ltd	AWC	Bauxite
Iluka Resources Ltd	ILU	Mineral Sands
Whitehaven Coal Ltd	WHC	Coal
Sirius Resources NL	SIR	Nickel

Further Information

+65 6594 3800					
+852 2166 9500					
+61 3 8614 8400					
Website www.chimaeraindexseries.com					
Chimaera Bloomberg Homepage CHIM <go></go>					

This publication has been prepared by the Chimaera Index Advisors. It is general information only and is not intended to provide you with financial advice or take into account your objectives, financial situation or needs. To the extent permitted by law, no liability is accepted for any loss or damage as a result of any reliance on this information. Further information can be obtained by visiting www.chimaeraindexseries.com.

